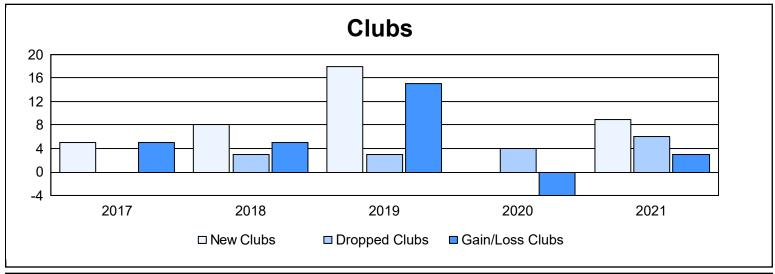
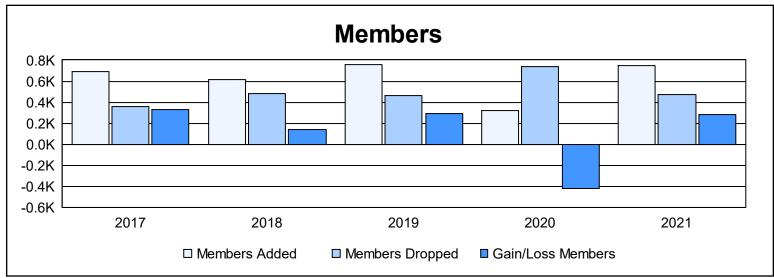
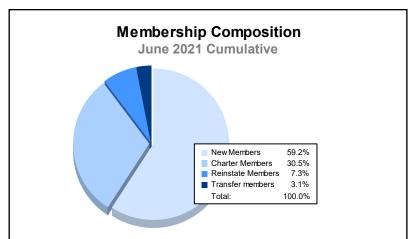
District 320 B As of June 2021 Cumulative

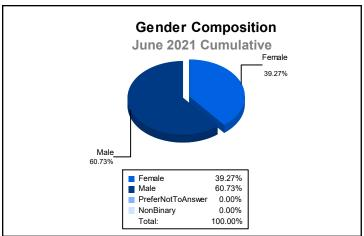
Year	New Clubs	Dropped Clubs	Gain/ Loss Clubs	New Members	Charter Members	Reinstate Members	Transfer Members	Total Member Added	Total Members Dropped	Gain/ Loss Members
2016-2017	5	0	5	483	171	19	18	691	360	331
2017-2018	8	3	5	401	199	11	8	619	484	135
2018-2019	18	3	15	260	422	67	9	758	465	293
2019-2020	0	4	-4	150	75	51	46	322	741	-419
2020-2021	9	6	3	445	229	55	23	752	469	283
Average	8	3	5	348	219	41	21	628	504	125





MBR0065 Page 1 of 2 5/10/2022 2:55:55AM





MBR0065 Page 2 of 2 5/10/2022 2:55:55AM